

Model **HK**

WAFER STYLE KNIFE GATE VALVE

The HK model knife gate is an uni-directional wafer valve designed for general industrial service applications. The design of the body and seat assures non clogging shut off on suspended solids in industries such as:

- Pulp and Paper
- Power plants
- Wastewater treatment plants
- Chemical plants

Sizes

DN 150 to DN 300

Working pressure and temperatures

ON SEATING DN 150 to DN 300: 10 bar

OFF SEATING ¹
DN 100 to DN 200: 3,5 bar
DN 250: 3 bar
DN 300: 2 bar
¹ Only resilient seats

CF8M: -20°C / 80°C

- Food and Beverage
- Bulk handling
- Mining
- etc.

Standard flange drilling

EN-1092 PN 10 / PN 16 ASME B 16.5 (class 150) Other flange drillings available on request

Directives

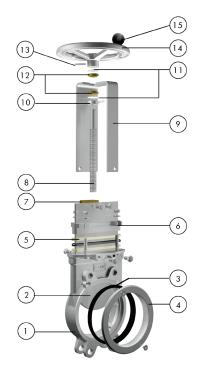
For EU Directives and other Certificates please see the document: Directives & Certificates Compliance - Knife Gate Valves – Catalogues and Datasheets

Testing

All valves are tested prior to shipping in accordance with the standard EN-12266-1



STANDARD PARTS LIST



Pai	rt	Description
1	Body	CF8M
2	Gate	AISI 316
3	Seat	EPDM
4	K ring	CF8M
5	Packing	Dynapack (Graphite impregnated PTFE and Aramid yarn combination with an elastomeric core) + EPDM O-ring
6	Gland follower	CF8M
7	Stem nut	Brass
8	Stem	Stainless Steel
9	Yoke	AISI 304
10	Axial fixing bush	AISI 304
11	Friction washer	PET + solid lubricant
12	Bushing	Bronze
13	Spring Pin	AISI 420 (ISO 8752)
14	Handwheel	Ø≤310: Aluminium (AlSi12); Ø≥410: EN-GJS400
15	Knob	Black bakelite



DESIGN FEATURES

Body

Wafer style cast stainless steel monoblock with raised face, with reinforced ribs in larger diameters for extra body strength. Internal cast-in gate wedges and guides allows for tighter shut-off. Full port design for greater flow capacity and minimal pressure drop. Internal design avoids any build up of solids that would prevent valve from closing

Gate

Stainless steel gate. Gate is polished on both sides to avoid jamming and seat damage. Bottom of the gate edge is machined to a bevel to cut through solids for a tighter seal in the closed position. The thickness and/or material of the gate can be changed on request for higher pressure requirements

Seat (resilient)

Unique design that mechanically locks the seal in the internal of the valve body with a cast, easy to replace, stainless steel seat ring. Standard EPDM also available in different materials such as PTFE, etc.(Fig.1).

Packing

Long-life packing with several graphite impregnated PTFE / Aramid yarn combination with an elastomeric core, plus an EPDM O-ring, with an easy access packing gland ensuring a tight seal. Long-life packing is available in a wide range of materials

Stem

The standard stainless steel stem offers a long corrosion resistant life. Standard configuration is non-rising stem. For those pneumatic actuated valves, stem linkage is provided by means of a stainless steel coupling and a pin (Fig. 2)







Fig.2



DESIGN FEATURES

Yoke or actuator support

Made of stainless steel (Epoxy coated steel available on request). Compact design makes it extremely robust even under the most severe conditions

Epoxy coating

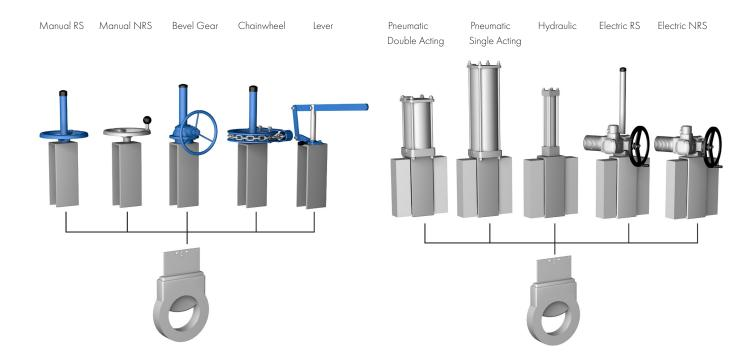
The Epoxy coating on all ORBINOX cast iron and carbon steel components is electrostatically applied making the valves corrosion-resistant with a high quality finished surface. The ORBINOX standard colour is RAL-5015 blue

Gate safety protection

ORBINOX automated valves are provided with gate guards in accordance with EU Safety Standards. The design feature prevents any objects from being caught accidentally while the gate is moving

Actuators

All actuators supplied by ORBINOX are interchangeable, and supplied with an standard mounting kit for installation purposes on site





OTHER OPTIONS

Other materials of construction

Ductile iron, carbon steel, special stainless steels (Duplex, ...), special alloys (254SMO, Hastelloys, ...), etc.

Fabricated valves

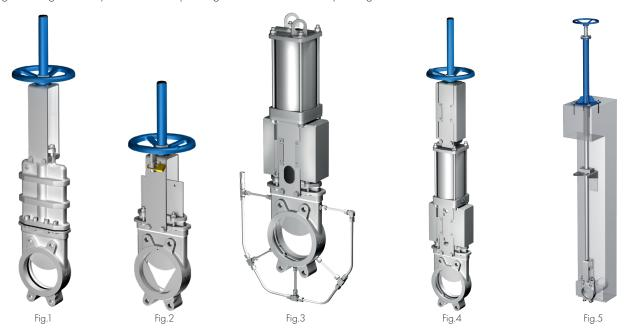
ORBINOX designs, produces and delivers special fabricated valves for special process conditions (big sizes and/or high pressures)

Surface treatments

Valve components can be protected or coated for a longer life expectancy, depending on the application of the valves and the valve service conditions. At ORBINOX we can offer alternative treatments and coatings for the different valve components to improve their properties against abrasion (Stellite, hard-chroming, carbides, ...), against corrosion and against adherence

Bonnet (Fig. 1)

Assures tight sealing to atmosphere. Reduces packing maintenance. Double packing as alternative solution to bonnet also available



V-Port (Fig. 2)

60 degree and pentagonal port design. Selection depends on the desired fluid control type

Locking device (Fig. 2)

The valve can be designed with a locking pin system to block the gate in emergency situations or for maintenance operations

Flush ports (Fig. 3)

Allow for cleaning of solids trapped within the body cavities that can obstruct the flow or prevent the valve from closing. Depending on the process, purging can be made with air, steam, liquids, etc.

Mechanical stops

Mechanical stops can be added to limit stem travel at a certain stroke position

Actuator manual override (Fig. 4)

Pneumatic and electric actuators can be equipped with manual overraide handwheels to manually operate the actuators in emergency situations or for maintenance operations

Stem extensions and floor stand (Fig. 5)

Extensions for valve operation when valves are installed in positions below operation level are available, including wall brackets and different types of pedestals for actuators

Accessories for pneumatic valve automation

Limit and proximity switches, solenoid valves, positioners, flow regulations, air filter units, silencers, junction boxes



SEAT/SEAL TYPES

Material	Max.T (°C)	Applications
epdm (e)	120	Acids and non mineral oils
NBR (N)	120	Resistance to petroleum products
FKM-FPM (V)	200	Chemical service / High temp.
VMQ (S)	250	Food service / High temp.
PTFE (T)	250	High corrosion
Polyurethane	90	Corrosion resistance

PACKING TYPES

Material	Max.T (°C)	рН
Dynapack (DP)	270	41671
Braided PTFE (TH)	260	0-14
Graphited (GR)	600	0-14
Ceramic fibre (FC)	1200	

All types include an elastomere O-ring (same material as seal), excluding TH, GR and FC

More details and other materials under request

SEAT CONFIGURATIONS/DESIGNS

Туре	Features	
Type K seat (EPDM)	- Standard replaceable resilient EPDM seat - Replaceable stainless steel ring	
Type K seat (PTFE)	- Replaceable resilient PTFE + O-ring seat - A Replaceable stainless steel ring	
Polyurethane	- Replaceable polyurethane seat ring	
Metal / Metal	 High temperature applications High density media applications When full tightness is not required 	

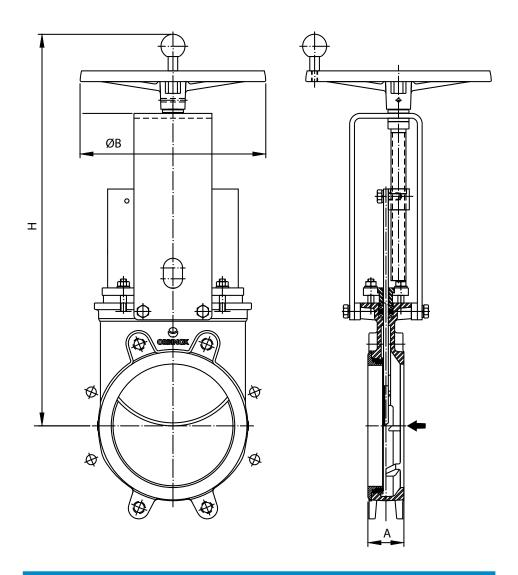
OTHER SEAT FEATURES

Туре	Features	
Deflection cone C	 Used to protect valve seats and internals Material: AISI 316, Ni-Hard, etc. Face-to-face dimension increases: DN 50 to DN 250, X = 9mm DN 300 to DN 600, X = 12mm Larger diameters on request 	X



HANDWHEEL NON-RISING STEM

Manual actuator recommended for installation where space is limited, available from DN 150 to DN 300

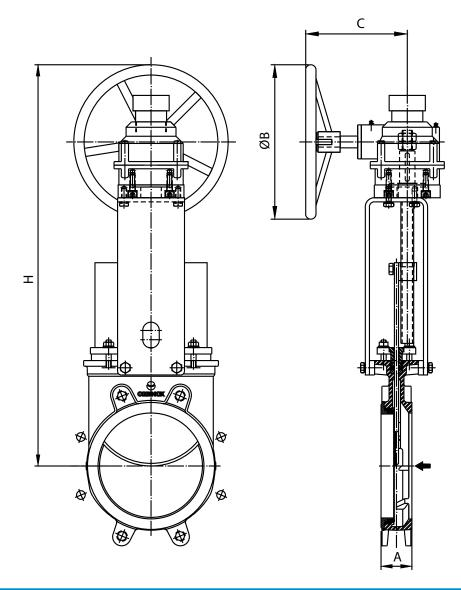


DN	Α	ØB	H	Weight (Kg)
150	60	225	551	16
200	60	310	656	29
250	69	310	<i>7</i> 56	43
300	78	310	856	62



GEAR

Available from DN 150 to DN 300 both for rising stem and non-rising stem configurations and with different reduction ratios



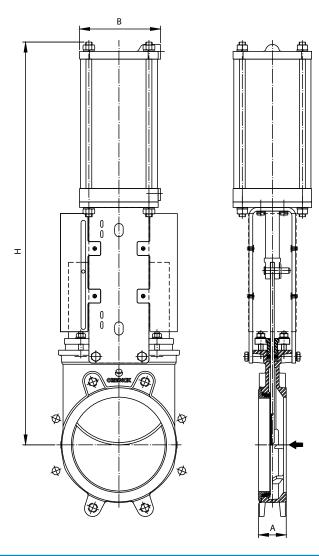
DN	Α	ØB	H	С
200	60	300	735	200
250	69	300	835	200
300	78	300	940	200



PNEUMATIC CYLINDER

With a double-acting pneumatic cylinder as standard, it is available in sizes from DN 150 to DN 300. Single-acting pneumatic cylinders, manual overrides, fail-safe systems as well as a wide variety of pneumatic accessories for valve automation available. Actuator sized for 6 bar air supply, see ORBINOX Pneumatic Solutions Catalogue for more information

For valves installed in a horizontal position, actuator supports to plant structure is recommended



DN	Α	В	H	Connect.	Weight (Kg)
150	60	140	708	1/4″ G	22
200	60	175	872	1/4″ G	39
250	69	220	1042	3/8" G	59
300	78	220	1192	3/8″ G	79

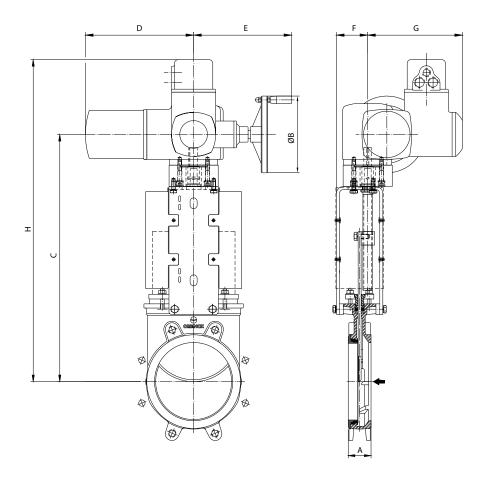


ELECTRIC ACTUATOR

Designed with a yoke flange for the actuator according to ISO 5210 / DIN 3338 as standard, it is available from DN 150 to DN 300, both for rising stem and non-rising stem configurations and with manual overrides.

Wide range of electric actuator brands available

For valves installed in a horizontal position, actuator supports to plant structure is recommended

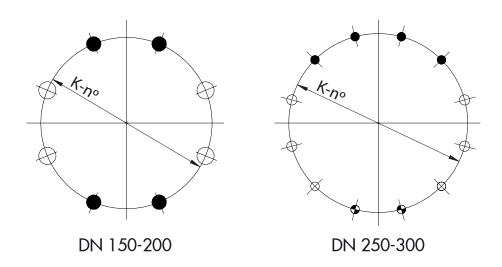


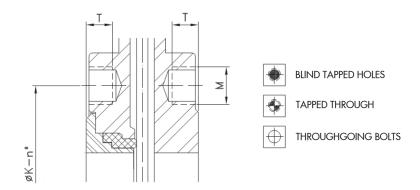
DN	Α	С	ØB	H	D	E	F	G	Torque (Nm)
150	60	560	160	730	265	249	72	238	20
200	60	669	160	814	265	249	82	238	30
250	69	799	160	944	265	249	82	238	45
300	78	904	160	1044	265	249	82	238	40



FLANGE AND BOLTING DETAILS EN-1092 PN10

DN	K	nº	M	T	♦ ♦
150	240	8	M-20	14	2 - 2 - 4
200	295	8	M-20	14	2 - 2 - 4
250	350	12	M-20	18	4 - 2 - 6
300	400	12	M-20	18	4 - 2 - 6







FLANGE AND BOLTING DETAILS ASME B16.5, CLASS 150 *

DN	K	nº	М	T	♦ ♦
6"	9 1/2"	8	3/4" - 10 UNC	1/2"	2 - 2 - 4
8"	11 3/4"	8	3/4" - 10 UNC	1/2"	2 - 2 - 4
10"	14 1/4"	12	7/8" - 9 UNC	18/32"	4 - 2 - 6
12"	17"	12	7/8" - 9 UNC	18/32"	4 - 2 - 6

